

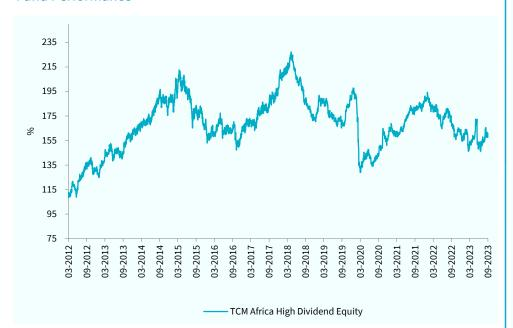
### **Fund Profile**

The fund is an equity fund, investing in listed shares in the northern and sub-Sahara regions of Africa. It will focus on Egypt, Morocco and Nigeria. In addition, it will invest in Kenya, Ghana, Botswana and Mauritius. The relationship between global financial markets and African markets is low, because the latter are less sensitive to international developments. The investment policy will be aimed at achieving high dividend income within the fund as well as capital growth. The risk profile is very high, due to investments being channelled into frontier/emerging markets in Africa. To achieve its objective, the Fund invests 95% to 100% of its total assets through TCM Investment Funds Luxembourg in units of TCM Africa High Dividend Equity (Lux). The Fund qualifies as feeder-structure.

## **Trading**

The fund is listed on Euronext, which means that the fund can be traded on trading days through any bank or broker. On trading days the fund will sell shares against NAV with a positive deviation of 0.5% and buy back against NAV with negative deviation of 0.5%.

### **Fund Performance**



								Since
Return in euro*	1 mnth	3 mnths	2023	2022	2021	2020	2019	start**
TCM Africa High Dividend	1.24%	4.93%	-3.26%	-12.76%	20.15%	-17.56%	8.64%	-31.03%
Nigerian All Share Index	2.62%	11.45%	-17.95%	23.59%	13.22%	35.93%	-7.64%	15.20%
Egypt Hermes Index	12.54%	20.93%	16.63%	-14.34%	22.98%	-17.72%	14.27%	-7.19%
Morocco All Share Index	1.26%	4.78%	17.77%	-21.95%	26.67%	-5.61%	13.26%	18.71%

- Based on Total Return (Bloomberg data)
- Data is from inception of the fund: 31-03-2008

TCM has entered into an agreement with Sustainalytics for the screening of the portfolios of the TCM equity funds on ESG criteria (UN Global Compact and Controversial Weapons).







Morningstar Rating™

(10 years)

Net Asset Value: €9.75 Share Price: € 9.79

**Total Net Assets:** € 7.1 million Number of Shares: 732,730

Start Date: 31 March 2008 Structure: Open end

Aim: high dividend income as well as long

term capital appreciation

Dividend yield: ± 4% per annum (since 1 February 2022, dividends received are no longer distributed but reinvested)

Benchmark: Africa ex South Africa Index (this is the benchmark of the Master fund in Luxembourg)

Management Fee: 1,5% per annum

Performance fee: 10%

(these costs will only be charged at the level of the Master fund in Luxembourg)

**Ongoing Charges Figure:** 

2.98% (Budget 2023)

ISIN Code: NL0006173007 **Bloomberg Ticker: TCMAF NA** 

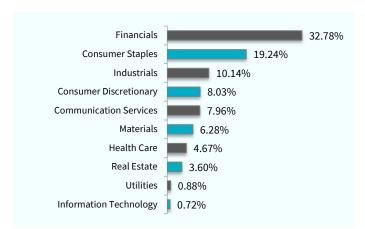
Management Company: **TRUSTUS Capital Management** 

Fund Management:

Frontier Markets Team Wytze Riemersma Marco Balk



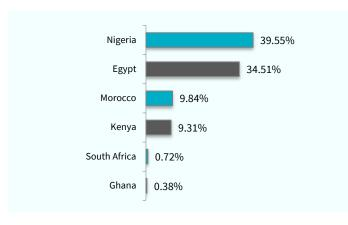
### **Sector Allocation**



# Top 10 Holdings

Position	Weighting
United Bank For Africa Plc	6.58%
Oriental Weavers	5.55%
Airtel Africa Plc	5.55%
Marsa Maroc	5.45%
Access Holdings Plc	5.40%
Dangote Sugar Refinery Plc	5.16%
Guaranty Trust Holding Co Pl	5.08%
Canal Shipping Agencies Co	4.69%
Lafarge Africa Plc	4.37%
Credit Agricole Egypt	4.15%
Total weightings Top 10	51.98%

# **Country Allocation**



## **Fund Characteristics**

Characteristics	Fund	Benchmark
Number of positions	27	33
Dividend Yield in %*	5.25	4.21
Price/Earnings Ratio*	7.86	10.29
Price to Book Ratio *	0.81	1.99
* source: Bloomberg/TCM		

The above data refers to the underlying portfolio of the master fund in Luxembourg in which the Dutch feeder fund invests for 95% to 100%.

### Morningstar

Copyright © Morningstar Benelux. All Rights Reserved. The information contained herein: (1) is proprietary to Morningstar and/or its content providers; (2) may not be copied or distributed; and (3) is not warranted to be accurate, complete of timely. Neither Morningstar nor its content providers are responsible for any damages or losses arising from any use of this information. Past performance is no guarantee of future results.

### Disclaimer

No rights may be derived from this publication. You are referred to the prospectus and Key Investor Information Document for the fund's terms and conditions. These documents may be obtained from the website or the address mentioned above. The manager of IIF has obtained a licence for this fund from the Netherlands Authority for the Financial Markets in accordance with the provisions of the Financial Supervision.

